# SVIFCTSA3

# Product Datasheet

# **INTERFERin®**

siRNA, miRNA, and Other Oligonucleotides Transfection Reagent



INTERFERIn® siRNA Transfection Reagent Ref # 101000016 / 5 X 1 ML Store at 5 ± 3°C Lot # XXXXXXXXX

Exp. June, 11, 2026

Polyolus

For research use only

DEFERIN<sup>®</sup> Ni Transdectin RM N

### Product Information

INTERFERIN® provides very high silencing efficiency already at 1 nM siRNA and can be used in a wide variety of adherent and suspension cells. Using low concentration of siRNA avoids off-target effects, and its gentle mode of action ensure more robust data and excellent cell viability. Easy to use thanks to its compatibility with serum and antibiotics, INTERFERIN® is also perfectly suited for transfection of miRNA and other oligonucleotides like pre-miRNA, mimic miRNA, antimiR.

### Benefits

- Efficiency: Over 90% gene silencing in a wide variety of cells
- Excellent cell viability: Suitable for transfection miRNA and other oligonucleotides
- Versatile: Gentle mode of action for more robust data and excellent cell viability

## Introduction

### **Relevant Applications**

- RNA interference
- Gene silencing
- Fundamental research

# Technical Specifications

### Relevant Process Steps

Transfection of siRNA and other oligonucleotides

Molecule delivered	siRNA, miRNA (microRNA), and other oligonucleotides: pre-miRNA, mimic miRNA, antimiR	
Cell Types	Adherent and suspension cells	
Number of transfections	1 mL of INTERFERin® is sufficient to perform 500 - 1000 transfections in 24-well plates	
Storage	Store INTERFERin® at 5 °C±3 °C Expiry date is indicated in the certificate of analysis and on the product	
Provided with	/	

### Capabilities

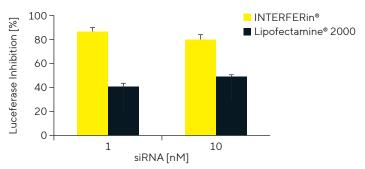
### Less siRNA, Less Off-Target Effects

Publications have shown that transfecting high siRNA concentrations can lead to non-specific off target effects. The reliability of the experimental data can be increased by using as little siRNA as possible. This is why INTERFERIN® has been specifically designed to provide high silencing efficiency using low siRNA concentrations. INTERFERIN®-mediated delivery of 1 nM of a specific siRNA shows selective and highly efficient knockdown of gene expression, while a competitor (L2K) needs at least 10 nM siRNA to reach 50% silencing efficiency.

### Suitable for miRNA Transfection

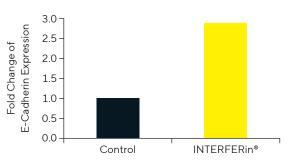
Transfection of microRNA (miRNA) oligonucleotides is increasingly being used to analyze biological effects of specific miRNAs on cell function. INTERFERin® is the reagent of choice for delivering miRNA, miRNA mimics or pre-miRNAs. INTERFERin® is the latest generation siRNA and miRNA transfection reagent, especially designed for high transfection efficiency in a wide variety of cells, resulting in high gene silencing or stimulation of gene expression. Indeed, some miRNA are also known to induce gene expression by association with the promoter of the gene of interest. For example, INTERFERin®-mediated delivery of miR-373 leads to a 3-fold increase in E-Cadherin expression.

**Figure 1:** INTERFERin® Only Requires 1 nM siRNA for Efficient Gene Silencing



Note. 3LL cells stably expression firefly luciferase were<sup>1</sup> transfected with an anti-Luc siRNA using INTERFERin® or competitor L2K according to the manufacturer's recommendation. Luciferase expression was measured after 48 hours using a conventional assay. No inhibition was observed with control siRNA.

**Figure 2:** Transfection of miR-373 With INTERFERin® Enhanced E-Cadherin



Note. PC-3 cells were seeded in a 6-well plate and transfected with miR-373 (25 nM) using 8  $\mu$ L per well of INTERFERin<sup>®</sup>. 72 hours after transfection, E-cadherin mRNA expression level was determined by RT-qPCR. The assay was normalized with HPRT-1 gene expression.

#### Over 90% Gene Silencing

For many adherent cell lines or primary cells, 1 nM siRNA is sufficient to obtain more than 90% gene silencing. For suspension cell lines, 80% silencing can still be reached by INTERFERIn® using 5 nM siRNA.

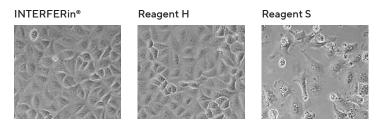
**Table 1:** Successfully Transfected Cell Lines and Silencing

 Efficiencies Obtained With INTERFERin®

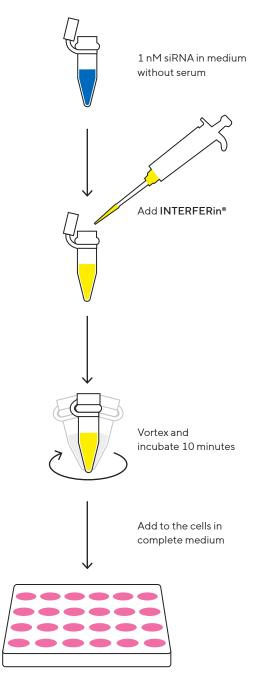
Adherent cell lines (1 nM siRNA)			
A549	Luciferase		
HeLa	GADPH/Lamin A/C	-	
CaSki	GADPH/Lamin A/C	-	
MCF7	GADPH/Lamin A/C	>90%	
NiH-3T3	Vimentin	-	
RAW	Eg5	-	
SiHa	GADPH/Lamin A/C	-	
HepG2	GADPH	60-70%	
Primary cells (1 nM siRNA)			
MEF Murine Embryonic Fibroblast	GADPH		
Primary Human Fibroblast	GADPH/Lamin A/C	>90%	
Primary Human Hepatocytes	GADPH		
Suspension cell lines (5 nM siRNA)			
K562	GADPH	- >80%	
THP-1	GADPH		

• Excellent Cell Viability and Simplified Standard Protocol When it comes to cell viability, INTERFERin® outperforms other transfection reagents. 48 hours after transfection with 1 nM siRNA, cells transfected with INTERFERin® appear healthy, while toxicity is clearly observed with reagent S.

**Figure 3:** INTERFERIN® Is Extremely Gentle on Cells, as Shown in this Comparison of Cell Morphology 48 hours After siRNA Transfecting Using INTERFERIN® or Competitor Reagents



Note. A549-GL3Luc were transfected in the presence of serum with 1 nM Luciferase siRNA using INTERFERin® or competitors S or H according to the manufacturer's protocol.



Incubate at 37 °C and measure gene expression

#### Figure 4: INTERFERin® Protocol

# Ordering Information

Item	Description	Package   Volume   Quantity   Size	Order Number
INTERFERin <sup>®</sup> 0.1 mL	siRNA, miRNA, and other oligonucleotides transfection reagent	0.1 mL Vial	101000036
INTERFERin® 1 mL		1 mL Vial	101000028
INTERFERin® 5x1mL		5x 1.5 mL Vial	101000016

#### Germany

Sartorius Lab Instruments GmbH & Co. KG Otto-Brenner-Strasse 20 37079 Goettingen Phone +49 551 308 0

#### $\bigoplus$ For further information, visit

sartorius.com

#### USA

Sartorius Corporation 565 Johnson Avenue Bohemia, NY 11716 Phone +1 631 254 4249 Toll-free +1 800 635 2906